

How does a flexible chain of active particles swell?

Andreas Kaiser,^{1,a)} Sonja Babel,¹ Borge ten Hagen,¹ Christian von Ferber,^{1,2} and Hartmut Löwen¹

¹Institut für Theoretische Physik II: Weiche Materie, Heinrich-Heine-Universität Düsseldorf, Universitätsstr. 1, 40225 Düsseldorf, Germany

(Received 30 January 2015; accepted 12 March 2015; published online 30 March 2015)

We study the swelling of a flexible linear chain composed of active particles by analytical theory and computer simulation. Three different situations are considered: a free chain, a chain confined to an external harmonic trap, and a chain dragged at one end. First, we consider an ideal chain with harmonic springs and no excluded volume between the monomers. The Rouse model of polymers is generalized to the case of self-propelled monomers and solved analytically. The swelling, as characterized by the spatial extension of the chain, scales with the monomer number defining a Flory exponent ν which is $\nu = 1/2, 0, 1$ in the three different situations. As a result, we find that activity does not change the Flory exponent but affects the prefactor of the scaling law. This can be quantitatively understood by mapping the system onto an equilibrium chain with a higher effective temperature such that the chain swells under an increase of the self-propulsion strength. We then use computer simulations to study the effect of self-avoidance on active polymer swelling. In the three different situations, the Flory exponent is now $\nu = 3/4, 1/4, 1$ and again unchanged under self-propulsion. However, the chain extension behaves non-monotonic in the self-propulsion strength. © 2015 AIP Publishing LLC. [http://dx.doi.org/10.1063/1.4916134]

I. INTRODUCTION

In recent years, much interdisciplinary research in soft matter physics, fluid mechanics, and biology has been devoted to understand the motion of microswimmers in a low-Reynolds-number fluid. ¹⁻⁶ Microswimmers can either be found as microbes such as bacteria, ⁷ viruses or algae, ⁸ or are realized artificially as self-propelled ("active") colloidal particles. ⁹⁻¹³ While the former are typically self-propelled by changing their shape, e.g., using beating flexible flagella, ^{14,15} the latter are form-stable Janus particles exposed to a self-generated chemical or thermal gradient which brings the particle into motion. ^{16–18} The combination of self-propulsion and rotational Brownian motion ultimately leads to diffusion however with a much higher diffusion coefficient as compared to unpropelled ("passive") particles. ^{19,20}

Along the route of recent research, the shape of artificial colloidal swimmers has been made more complex by considering Janus spheres, ^{12,18,21–27} rods, ^{28–32} and particles of arbitrary shape. ^{33–38} At the same time, the flexibility of the flagella was incorporated in models for microbe motion. ^{39–42}

Here, we consider a flexible object that is composed of many active constituents, namely, a linear chain of self-propelled particles. The motivation to do so is threefold: first, in a general sense, it is necessary to study how the collective behavior of microswimmers depends on their mutual coupling. Typically, a pairwise interaction potential is assumed between all microswimmers but what is barely understood is how this behavior is affected by a specific

In the previous work, appropriate models for an active semiflexible chain have been studied. Here, a finite persistence length along the chain is assumed but the chain is typically short in the sense that it does not reach its limit of coiling. Some of the previous studies^{56,57} consider only a single active bead along the polymer, others focus on the dynamics of an active semi-flexible chain using either simulation or field theory.^{58–60} Finally, very recently, a one-dimensional chain of active beads (i.e., the case of perfect persistence) has been studied in a ratchet potential.⁶¹

²Applied Mathematics Research Centre, Coventry University, Coventry CVI 5FB, United Kingdom

strong coupling topology defining a connectivity, e.g., along a linear chain. Second, chains of active monomers are at the interface between the physics of microswimmers and polymer science such that they establish a natural link between these two scientific disciplines. It would indeed be challenging to generalize the broad concepts of polymer scaling theory^{43–45} towards nonequilibrium^{46–49} and the physics of self-propelled particles. Finally, polymers of active particles can be realized by chaining artificial colloids, using, e.g., the lock-and-key technique⁵⁰ or DNA,⁵¹ towards a linear chain of colloids. Recently, these linear colloidal polymers have been prepared and called "polloidal chains" 52 or "colloidal caterpillars." 53 When these colloidal beads are replaced by active colloids, the situation of a flexible chain considered here is, in principle, experimentally realizable such that theoretical predictions can be verified on the monomer-resolved level. Another realization of an active chain is a shaken granulate chain which has already been realized. 54,55 Here, the millimetric beads can be studied in real-space. Though the details of our modeling apply to microswimmers in a solvent, we expect qualitative similarities between an active polymer solution and an active granular chain.

a) Electronic mail: kaiser@thphy.uni-duesseldorf.de

In this paper, we focus on the swelling behavior of a flexible chain composed of active beads using both analytical theory and computer simulation. In doing so, we discriminate between an ideal chain (i.e., a chain without self-avoidance) and a self-avoiding chain. For the former case, we generalize the traditional Rouse model^{44,62} of polymer dynamics towards the situation of active monomers; for the latter, we use computer simulations. In the spirit of the simplicity of the Rouse model which assumes a linear bead-spring chain with harmonic coupling between nearest neighbors and neglected hydrodynamic interactions, we introduce an activity for the monomers but neglect any correlations in the activity of neighboring beads. This generalized Rouse model with no explicit aligning interactions for active polymers is then solved analytically in two dimensions. As a basic result, the Flory random-walk exponent v = 1/2 which measures how the typical extension of the chain scales with the monomer number is not affected by activity but the prefactor is corresponding to a higher effective temperature when mapped onto a corresponding passive chain. This implies that the extension of an active chain increases with the strength of the self-propulsion (or Péclet number).

Self-avoidance in two dimensions yields a Flory swelling exponent $\nu = 3/4$ for passive monomers. Our computer simulations show that for long chains, this exponent is not affected by self-propulsion of the monomers. This is in line with experiments using a shaken granular chain^{54,55} where the Flory exponent was found to be unaffected by the activity. However, as a function of the self-propulsion strength, there is a non-monotonicity in the chain extension which is absent for an ideal chain. Interestingly, this effect was found recently in the reverse set-up of a passive chain in an active bath^{63,64} which can be realized for granulates,⁶⁵ and which shows the same Flory scaling for large monomer number.

We also solve the Rouse model of an active ideal chain either confined to an external harmonic trap or dragged at one end. In these situations, the Flory exponent is $\nu = 0$ and $\nu = 1$, respectively, and also not changed by activity. But again, the prefactor is affected by self-propulsion. Self-avoidance leads to the Flory exponents $\nu = 1/4$ and $\nu = 1$ in these two situations. Our simulations show that these exponents are unaffected by internal activity of the chain.

The paper is organized as follows: we describe our model and the different situations in Sec. II and the simulation in Sec. III. Results are discussed in Sec. IV, and we conclude in Sec. V where we comment on how an active polymer can be realized experimentally.

II. ROUSE MODEL FOR AN IDEAL CHAIN OF ACTIVE PARTICLES

In our Rouse-like model, we describe the polymer as a linear chain of N beads. Neighbors are connected by harmonic springs^{66,81} with a spring constant k. We focus on the two-dimensional case. At a given time t, the monomers are at positions $\mathbf{r}_n(t) = [x_n(t), y_n(t)]$ where $n = 1, \ldots, N$, and possess orientations described by the unit vectors $\hat{\mathbf{u}}_n = (\cos \phi_n, \sin \phi_n)$. The self-propulsion velocity of

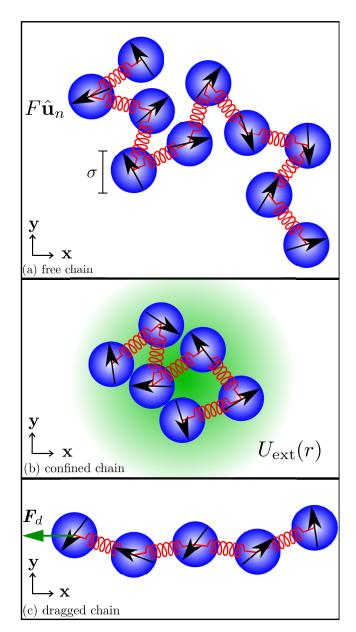


FIG. 1. Sketch of an active polymer consisting of N monomers which are self-propelled with an effective driving force F along their orientation $\hat{\mathbf{u}}_n$ for the three studied situations: (a) free chain, (b) chain in harmonic confinement U_{ext} , and (c) chain with a dragging force F_d applied to the first monomer.

each monomer is introduced via an effective driving force $\mathbf{F}_n = F\hat{\mathbf{u}}_n$, acting along this orientation, see Fig. 1(a). A single monomer experiencing overdamped dynamics with a translational friction coefficient γ would then move with the constant self-propulsion speed $v_0 = F/\gamma$. We neglect any hydrodynamic interactions as in the traditional Rouse model. The overdamped equations of motion for the positions $\mathbf{r}_n(t)$ of the nth bead of the chain can then be written as

$$\gamma \frac{d\mathbf{r}_n}{dt} = -k \frac{\partial^2 \mathbf{r}_n}{\partial n^2} + F \hat{\mathbf{u}}_n + \boldsymbol{\xi}_n(t), \tag{1}$$

whereby $\partial^2 \mathbf{r}_n/\partial n^2 = (\mathbf{r}_{n+1} + \mathbf{r}_{n-1} - 2\mathbf{r}_n)$ corresponds to the spatial differential quotient of neighboring beads, using the constraints $\mathbf{r}_0 = 0$ and $\mathbf{r}_{N+1} = 0$. Assuming the Stokes-Einstein relation applies not too far from equilibrium, the translational

friction coefficient γ is close to k_BT/D where D is the short-time diffusion coefficient for a single bead and k_BT the thermal energy. The random forces $\xi_n(t)$ are Gaussian distributed with zero mean and variance $\langle \xi(t) \otimes \xi(t') \rangle = 2\delta(t-t')\mathbb{1}(k_BT)^2/D$. The orientation of the particle $\hat{\mathbf{u}}_n$ is described by the rotational Langevin equation

$$\gamma_r \frac{d\hat{\boldsymbol{u}}_n}{dt} = \boldsymbol{\zeta}_n \times \hat{\boldsymbol{u}}_n(t). \tag{2}$$

Here, ζ is a Gaussian-distributed torque with zero mean and variance $\langle \zeta(t) \otimes \zeta(t') \rangle = 2\delta(t-t')\mathbb{1}(k_{\rm B}T)^2/D_r$ and γ_r is the rotational friction coefficient, which is close to $k_{\rm B}T/D_r$. The rotational diffusion coefficient D_r is determined from the relation $D/D_r = 4b^2/3$.

In our model, $b = \sqrt{k_{\rm B}T/k}$ characterizes a typical bead extension or bead distance generated by the finite temperature, the so-called Kuhn length. In terms of this length, a typical elastic energy contained in the harmonic spring is given by kb^2 such that we define the ratio between thermal and elastic energy as the parameter

$$\lambda = \frac{4kb^2}{3k_{\rm B}T}. (3)$$

The strength of self-propulsion, on the other hand, is characterized by the Péclet number

$$Pe = \frac{v_0 b}{D}.$$
 (4)

We do not consider explicit aligning interactions between neighboring beads.

In this paper, we focus subsequently on three different situations, namely, a free chain, a chain confined to an external harmonic trap, and a chain dragged at one end. These situations are sketched and summarized in Fig. 1.

A symmetric external harmonic trap potential is shown in Fig. 1(b). It is given by

$$U_{\rm ext}(r) = \frac{1}{2}\kappa r^2 \tag{5}$$

and can be incorporated by adding the corresponding external force $-\kappa r_n$ to the right-hand side of Eq. (1). This introduces a further dimensionless parameter into the model, namely, the ratio of the external and internal spring constants κ/k .

Finally, a constant drag force $F_d = -F_d \hat{e}_x$ is applied to the first monomer of the chain, see Fig. 1(c). The dragging force results in an anisotropic mean shape of the chain. The relative strength of the dragging can be described in terms of elasticity determined by the dimensionless parameter F_d/kb .

III. COMPUTER SIMULATIONS FOR A SELF-AVOIDING CHAIN

In the Brownian dynamics simulations, we model the active polymer as a sequence of N coarse-grained spring beads in analogy to the previous works considering short flexible rods.^{68,69} For simplicity, interactions between the active monomers are modeled by a smooth repulsive WCA

(Weeks-Chandler-Andersen) potential

$$U_{\text{WCA}}(r) = \begin{cases} 4\epsilon \left[\left(\frac{\sigma}{r} \right)^{12} - \left(\frac{\sigma}{r} \right)^{6} \right] + \epsilon, & r \le 2^{1/6}\sigma, \\ 0, & r > 2^{1/6}\sigma. \end{cases}$$
 (6)

Here, σ denotes the diameter of a single bead and $\epsilon = k_{\rm B}T$ is the interaction strength. These quantities represent the length and energy units, while times are conveniently measured in units of the Brownian time $\tau = \sigma^2/D$. The self-avoidance of the chain is incorporated via the finite length σ .

Springs between neighboring beads are introduced via a so-called FENE (finitely extensible nonlinear elastic) potential 70

$$U_{\text{FENE}}(r_{ij}) = -\frac{1}{2}KR_0^2 \ln \left[1 - \left(\frac{r_{ij}}{R_0} \right)^2 \right],$$
 (7)

with neighboring beads i, j and their distance $r_{ij} = |\mathbf{r}_i - \mathbf{r}_j|$. The spring constant is fixed to $K = 27\epsilon/\sigma^2$ and the maximum allowed bond-length to $R_0 = 1.5\sigma$.

In our Brownian dynamics simulations, the same overdamped equations of motion [see Eqs. (1) and (2)] were integrated with a small finite time step Δt , but now with self-avoidance and FENE-chains. The external harmonic potential and the dragged monomer were included using the same expressions as introduced in Sec. II.

Statistics are gathered for up to 50 independent initial configurations along times of $t = 10^4 \tau$ after an equilibration period. The time step used in our Brownian dynamics simulations is $\Delta t = 10^{-4} \tau$. All our simulations are in two spatial dimensions.

IV. RESULTS

A. Free ideal chain

First, we focus on a free ideal chain which is long $(N \gg 1)$. In our analytical calculations, we consider the linear transformation

$$X_p = \int_1^N dn \, \phi_{pn} \boldsymbol{r}_n(t) \tag{8}$$

and choose the coefficients ϕ_{pn} such that the equation of motion for X_p has the form

$$\gamma_p \frac{d\mathbf{X}_p}{dt} = -k_p \mathbf{X}_p + \mathbf{F}_p(t). \tag{9}$$

This leads to the relations⁴⁴

$$\phi_{pn} = \frac{1}{N} \cos\left(\frac{p\pi(n-1)}{N-1}\right),\tag{10}$$

$$k_p = k \frac{\gamma_p}{\gamma} \left(\frac{p\pi}{N}\right)^2,\tag{11}$$

$$\boldsymbol{F}_{p} = \frac{\gamma_{p}}{\gamma} \int_{1}^{N} dn \phi_{pn} \tilde{F}_{n}, \tag{12}$$

using $\tilde{F}_n(t) = (F\hat{u}_n + \xi_n(t)) \cdot \hat{e}_{\alpha}$ and $\gamma_p = 2N\gamma$, with p = 1, 2, ... and $\alpha = x, y$. These equations can now be applied

to calculate the mean square of the gyration radius as

$$\langle R_{G\alpha}^{2}(t)\rangle = \left\langle \frac{1}{N} \int_{1}^{N} dn (\mathbf{r}_{n} - \mathbf{r}_{cm})_{\alpha}^{2} \right\rangle$$
$$= 2 \sum_{n=1}^{\infty} \langle X_{p}(t) X_{p}(t) \rangle. \tag{13}$$

Here, the center of mass is given by $\mathbf{r}_{cm} = \frac{1}{N} \sum_{n=1}^{N} \mathbf{r}_n$ and $\langle \cdots \rangle$ denotes a noise and time average. The end-to-end distance is given by

$$R_{E\alpha}(t) = r_{N\alpha}(t) - r_{1\alpha}(t) = -4 \sum_{p: \text{ odd int}} X_p$$
 (14)

for each component, where the sum is over all odd values of p.

For a long chain $(N \gg 1)$ of self-propelled particles, we therefore find

$$\langle X_p(t)X_q(t)\rangle = \left(\frac{v_0^2}{2} \frac{1}{k_p + D_r \gamma_p} \frac{\gamma_p \gamma}{k_p} + \frac{k_B T}{k_p}\right) \delta_{pq},$$

$$p, q \ge 1,$$
(15)

$$\langle R_G^2 \rangle / b^2 = \frac{2}{9} \frac{N}{\lambda} \left(1 + \frac{2}{3} \text{Pe}^2 \right), \tag{16}$$

$$\langle R_E^2 \rangle / b^2 = \frac{4}{3} \frac{N}{\lambda} \left(1 + \frac{2}{3} \text{Pe}^2 \right). \tag{17}$$

Interestingly, the Flory exponent describing the basic scaling of spatial extension of the active polymer, see Eqs. (16) and (17), is the same as for a passive chain, i.e., we obtain for large N both

$$\langle R_E^2 \rangle \sim N^{2\nu}$$
 (18)

and

$$\langle R_G^2 \rangle \sim N^{2\nu},$$
 (19)

with $\nu=1/2$. This implies that for long chains without aligning interactions, the effect of self-propulsion is not so dramatic that the scaling is changed. We expect this to hold true even for short-ranged aligning interactions. Long-ranged aligning interactions, however, could have an influence on the Flory scaling exponent, similar to the scaling of polyelectrolyte chains with long-ranged Coulomb interactions.⁷¹

More precisely, the expressions (16) and (17) are identical to those for a passive polymer at a higher effective temperature,

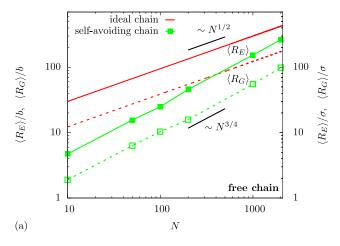
$$T_{\text{eff}}/T = 1 + \frac{2}{3}\text{Pe}^2.$$
 (20)

The same mapping onto an effective temperature has been made for a single self-propelled monomer in a gravitational field¹² and has been tested for a single self-propelled bead along a chain.^{56,57}

Finally, the long time diffusion coefficient for the chain is given by

$$D_L = \frac{D}{N} \left(1 + \frac{2}{3} \text{Pe}^2 \right),\tag{21}$$

which is identical to the case of a single active colloid⁷² but reduced by a factor 1/N.



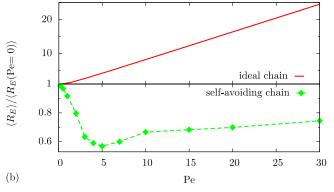


FIG. 2. (a) Reduced end-to-end distance R_E (solid lines) and radius of gyration R_G (dashed lines) for a free active polymer chain at Pe = 10. (b) Relative change in R_E induced by activity Pe for a fixed number of active beads N.

We now turn to effects of self-avoidance. In two spatial dimensions, self-avoidance changes the Flory exponent from 1/2 to 3/4. Let us briefly recapitulate Flory's argument: The free energy of a passive, self-avoiding chain in two dimensions is composed of two parts

$$E \sim E_{\rm ex} + E_{\rm el} \,. \tag{22}$$

The first one, $E_{\rm ex} \sim \sigma^2 N^2/R^2$, arises due to excluded volume effects and leads to chain swelling. The second term $E_{\rm el} \sim kR^2/N$ incorporates the elastic properties of the chain⁷³ and leads to chain shrinkage. In equilibrium, the total energy becomes minimal, leading to the well known Flory exponent $\nu = 3/4$.

We confirm by simulations that the scaling exponent of the spatial extension, measured by $\langle R_E^2 \rangle$ or $\langle R_G^2 \rangle$, is indeed 3/4 unaffected by the activity, see Fig. 2(a).⁷⁴ This is in agreement with the experimental findings of an active granular chain,⁵⁴ where for chain lengths $N \le 128$, the Flory exponent of a self-avoiding chain $\nu = 3/4$ has been found.

A striking difference generated by self-avoidance, however, is the Péclet number dependence of the chain extension. As documented in Fig. 2(b), we find a non-monotonicity of the chain extension for increasing self-propulsion. The chain first shrinks and then swells. The initial chain shrinkage can be attributed to self-propulsion of a particle encaged by its hard neighbors. Activity will, on average, drive the particle away from its neighbors which will

contribute to a zig-zag configuration of the chain implying a shrinkage. Increasing the activity further will finally swell the chain since the larger driving force will extend the chain. The minimum in the chain size, therefore, occurs when the self-propulsion force F is getting comparable to the elastic force acting on a particle. Interestingly, very recently, this effect has been found in the reverse set-up of a passive chain in an active bath 63,64 showing that an active bath particle can be viewed as forming a joint unit with the polymer chain once it collides with the chain.

B. Harmonically confined chain

Now, we include a confining harmonic potential, see Eq. (5). We vary the prefactor κ with respect to the spring constants keeping the activity of the monomers fixed.

An analytical calculation for the ideal chain is still possible. However, the external potential leads to a shift in the values of k_p , which are now given by

$$k_p = \frac{\gamma_p}{\gamma} \left[k \left(\frac{p\pi}{N} \right)^2 + \kappa \right]. \tag{23}$$

Accordingly, the radius of gyration and the end-to-end distance are now given by

$$\langle R_G^2 \rangle / b^2 = \frac{4}{9\lambda} \frac{k}{\kappa} \operatorname{Pe}^2 \left[\sqrt{\frac{\kappa}{k}} \coth \left(N \sqrt{\frac{\kappa}{k}} \right) - \frac{1}{N} \right. \\ \left. - \frac{\lambda \kappa}{\lambda \kappa + k} \left(\sqrt{\frac{\lambda \kappa + k}{\lambda k}} \coth \left(N \sqrt{\frac{\lambda \kappa + k}{\lambda k}} \right) - \frac{1}{N} \right) \right] \\ \left. + \frac{2}{3\lambda} \frac{k}{\kappa} \left(\sqrt{\frac{\kappa}{k}} \coth \left(N \sqrt{\frac{\kappa}{k}} \right) - \frac{1}{N} \right) \right]$$
(24)

and

$$\langle R_E^2 \rangle / b^2 = \frac{16}{9\lambda} \operatorname{Pe}^2 \left[-\sqrt{\frac{\lambda k}{\lambda \kappa + k}} \tanh \left(\frac{N}{2} \sqrt{\frac{\lambda \kappa + k}{\lambda k}} \right) + \sqrt{\frac{k}{\kappa}} \tanh \left(\frac{N}{2} \sqrt{\frac{\kappa}{k}} \right) \right] + \frac{8}{3\lambda} \sqrt{\frac{k}{\kappa}} \tanh \left(\frac{N}{2} \sqrt{\frac{\kappa}{k}} \right),$$
(25)

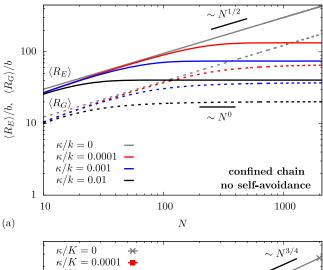
respectively. In the limit of large N, we find the Flory exponent $\nu=0$ which implies that the chain is completely localized. Again, the activity of the monomers only affects the prefactor but not the scaling behavior of the whole chain. As a function of monomer number N, a plateau in the spatial extension can be observed above a threshold chain length N_t which scales with the strength of the applied external potential as

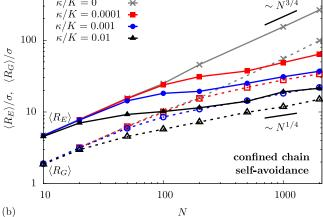
$$N_t = 2\sqrt{\frac{k}{\kappa}} \left(1 + \frac{2}{3} \text{Pe}^2\right)^{-1}$$
. (26)

Consequently, for large self-propulsion strengths, Pe $\gg 1$, the threshold chain length decays as $N_t \sim \text{Pe}^{-2}$. Below this monomer number, the well known Flory exponent $\nu = 1/2$ is found, see Fig. 3(a), reproducing the trends for a passive polymer.⁷⁵

For a self-avoiding passive polymer chain, Flory's argument, see Eq. (22), can be extended by including an external harmonic potential to the total free energy as

$$E \sim E_{\rm ex} + E_{\rm el} + E_{\rm ext}, \qquad (27)$$





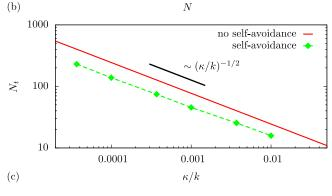


FIG. 3. Reduced end-to-end distance R_E (solid lines) and radius of gyration R_G (dashed lines) for a harmonically confined polymer in the case of (a) no self-avoidance and (b) a self-avoiding chain for fixed activity Pe = 10 of the monomers and varied confinement strengths κ . (c) Threshold number of monomers N_t as a function of κ/k .

where the scaling of $E_{\rm ext}$ can be obtained by integrating a constant sharp-kink monomer density profile inside a circle of radius R as $E_{\rm ext} \sim \kappa N R^2$. The latter two contributions will enforce a compactification of the polymer chain. For long chains ($N \gg 1$), the external energy $E_{\rm ext}$ dominates the elastic energy, which leads to a new exponent $\nu = 1/4$. Below a threshold monomer number N_t , the elastic properties of the chain dominate such that the Flory exponent is $\nu = 3/4$. Again, this monomer number scales as $N_t \sim \sqrt{k/\kappa}$.

In case of a self-avoiding active polymer chain, we find the same Flory exponent $\nu = 1/4$ in the limit of large N, see Fig. 3(b). As before, the scaling behavior is not drastically

altered by the activity. For varied confinement strengths, we can confirm the predicted scaling for the threshold monomer number N_t for an ideal as well as a self-avoiding chain of active particles, see Fig. 3(c).

C. Dragged chain

We will now treat the situation of a constant drag force F_d applied to the first monomer of the chain, see again Fig. 1(c). The equations of motion are the same as in Eqs. (1) and (2) but now include the term $-F_d\hat{e}_x$ on the right-hand side of Eq. (1) for $r_1(t)$. The analytical solution of the Rouse model

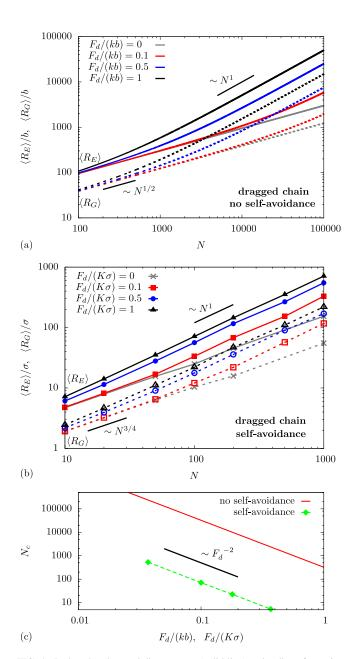


FIG. 4. Reduced end-to-end distance R_E (solid line) and radius of gyration R_G (dashed line) for an active polymer which is dragged with a force F_d in the case of (a) no self-avoidance and (b) a self-avoiding chain for a constant activity $P_C = 10$. (c) Crossover number of monomers N_C for fixed activity as a function of reduced drag forces $F_d/(kb)$, respectively, $F_d/(K\sigma)$.

can be extended to an ideal dragged chain. In detail, we obtain

$$\langle X_p(t)X_q(t)\rangle = \left(\frac{v_0^2}{2} \frac{1}{k_p + D_r \gamma_p} \frac{\gamma_p \gamma}{k_p} + \frac{k_B T}{k_p}\right) \delta_{pq} + \frac{4 F_d^2}{k_p k_q}, \qquad p, q \ge 1.$$
 (28)

This implies that

$$\langle R_G^2 \rangle / b^2 = \frac{2}{9} \frac{N}{\lambda} \left(1 + \frac{2}{3} \text{Pe}^2 \right) + \frac{1}{45} \left(\frac{F_d}{kb} \right)^2 N^2,$$
 (29)

$$\langle R_E^2 \rangle / b^2 = \frac{4}{3} \frac{N}{\lambda} \left(1 + \frac{2}{3} \text{Pe}^2 \right) + \frac{1}{4} \left(\frac{F_d}{kb} \right)^2 N^2,$$
 (30)

such that for long chains $(N \gg 1)$, the Flory exponent is $\nu=1$ in the dragged situation, see Fig. 4(a). Intuitively, this is expected as a strong drag force stretches the chain along its pulling direction \hat{e}_x . As it becomes directly visible from the expressions (29) and (30), there is a crossover in the scaling of the squared chain extension from N to N^2 . In fact, for small drag forces and small N, the Flory exponent is still that of an undragged chain ($\nu=1/2$). For large self-propulsion (Pe $\gg 1$), the crossover between the two regimes in N occurs at a threshold of

$$N_c \sim \left(\frac{\text{Pe }kb}{F_d}\right)^2$$
. (31)

Our computer simulations for a self-avoiding chain confirm the same qualitative behavior. Now there is a crossover from the Flory exponent $\nu = 3/4$ of an ideal self-avoiding chain to the stretched case $\nu = 1$, see Fig. 4(b), whereby the crossover number of monomers N_c decreases as a function of the drag force as given in Eq. (31), see Fig. 4(c). Again, the activity of the chain does not affect the scaling exponent which stays to be $\nu = 1$ as known from a passive chain.^{76,77}

Finally, in Fig. 5, we study the Péclet number dependence of the extension of a dragged chain. Indeed, the threshold chain length for the crossover N_c scales as predicted in Eq. (31) and shifts for higher self-propulsion to higher N, see Fig. 5(c).

V. DISCUSSION AND CONCLUSIONS

We have generalized the traditional Rouse model of polymer dynamics to the situation of an active polymer consisting of self-propelled monomers. By analytically solving the Rouse model and numerical simulations of a self-avoiding polymer, we have shown that the well known Flory scaling exponents are still valid in the presence of activity. For an ideal chain of active particles, the activity only affects the prefactor and can be considered as an effective temperature when mapped onto a corresponding passive polymer. In the case of a self-avoiding chain, the spatial extension reveals a non-monotonicity as a function of activity which is absent for an ideal chain. The cases of harmonically confined and dragged active polymer chains reveal a crossover in scaling for the chain swelling but again activity does not affect the Flory exponent for long chains.

Chains of active particles can be prepared in experiments by chaining artificial colloids. This can be achieved using the lock-and-key technique⁵⁰ or dipolar or patchy colloids that

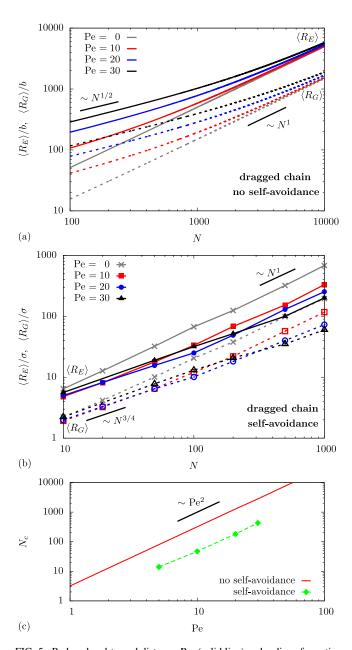


FIG. 5. Reduced end-to-end distance R_E (solid line) and radius of gyration R_G (dashed line) for a chain of active particles which is dragged with a fixed force F_d in the case of (a) $F_d/(kb) = 1$ with no self-avoidance and (b) $F_d/(K\sigma) = 1$ for a self-avoiding chain for varied activity Pe. (c) Crossover number of monomers N_C for a constant drag as a function of activity Pe.

prefer chaining, for some recent realizations, see Refs. 52 and 53. In principle, one can use active colloids as entities to obtain a one-dimensional chain of active particles. This has not yet been realized but is at least conceivable. The main advantage of the colloidal realization is that the motion of the chain can directly be observed in real-space such that the statistical average needed for the mean size is obvious. Moreover, the activity can be controlled from outside such that a direct comparison with a passive thermal chain is possible, which enables a test of the effective temperature scaling. Though our model is designed for Brownian motion in a solvent, we expect that the key trends are the same as for driven granulates. Therefore, it would be interesting to perform more granulate experiments in confinement and under drag to test our further

predictions. A harmonic confining potential can easily be realized by shaking the granular not on the plane but within a paraboloid. Finally, dragging the first monomer can be realized by charging one end-monomer using electrofriction⁷⁸ and placing the whole granulate chain into a homogeneous electric field along the vibrating substrate.

Future research should consider three spatial dimensions where the description of the orientational dependence of Brownian motion is more complicated, 33 but similar results are expected. While the scaling should still correspond to that of a passive chain, the prefactor will be affected by the activity. In particular, in three spatial dimensions, the activity is less important, which is already visible for the effective temperature mapping. For active spheres in three dimensions, $T_{\rm eff}/T=1+\frac{2}{3}{\rm Pe}^2$ holds with a prefactor 2/9, instead of $T_{\rm eff}/T=1+\frac{2}{3}{\rm Pe}^2$ in two dimensions where the prefactor 2/3 is stronger. Another line of future research concerns a chain with both active and passive monomers. Here, again, we expect the same scaling exponent but a prefactor in the effective temperature mapping which is smaller than in the case considered here, where every monomer is active.

Moreover, the influence of hydrodynamic interactions needs to be considered in more detail following the work of Ref. 58 which applies to short and stiff filaments. If the solvent is viscoelastic, new effects come into play, see, e.g., Refs. 79 and 80, which also need to be explored in the future.

ACKNOWLEDGMENTS

We thank Andreas M. Menzel for helpful discussions. This work was financially supported by the ERC Advanced Grant INTERCOCOS (Grant No. 267499) and by the SPP 1726 of the DFG.

¹P. Romanczuk, M. Bär, W. Ebeling, B. Linder, and L. Schimansky-Geier, Eur. Phys. J.: Spec. Top. **202**, 1 (2012).

²M. C. Marchetti, J. F. Joanny, S. Ramaswamy, T. B. Liverpool, J. Prost, M. Rao, and R. A. Simha, Rev. Mod. Phys. 85, 1143 (2013).

³M. E. Cates, Rep. Prog. Phys. **75**, 042601 (2012).

⁴I. S. Aranson, Phys.-Usp. **56**, 79 (2013).

⁵A. M. Menzel, Phys. Rep. **554**, 1 (2015).

⁶J. Elgeti, R. G. Winkler, and G. Gompper, "Physics of microswimmer single particle motion and collective behavior," Rep. Prog. Phys. (in press).
⁷I. D. Vladescu, E. J. Marsden, J. Schwarz-Linek, V. A. Martinez, J. Arlt, A. N. Morozov, D. Marenduzzo, M. E. Cates, and W. C. K. Poon, Phys. Rev. Lett. 113, 268101 (2014).

⁸S. Sareh, J. Rossiter, A. Conn, K. Drescher, and R. E. Goldstein, J. R. Soc., Interface 10, 0666 (2012).

⁹W. F. Paxton, P. T. Baker, T. R. Kline, Y. Wang, T. E. Mallouk, and A. Sen, J. Am. Chem. Soc. **128**, 14881 (2006).

¹⁰G. Volpe, I. Buttinoni, D. Vogt, H.-J. Kümmerer, and C. Bechinger, Soft Matter 7, 8810 (2011).

¹¹A. Erbe, M. Zientara, L. Baraban, C. Kreidler, and P. Leiderer, J. Phys.: Condens. Matter 20, 404215 (2008).

¹²J. Palacci, C. Cottin-Bizonne, C. Ybert, and L. Bocquet, Phys. Rev. Lett. 105, 088304 (2010).

¹³J. Palacci, S. Sacanna, A. P. Steinberg, D. J. Pine, and P. M. Chaikin, Science

339, 936 (2013).

14R Ma G S Klindt I H Riedel-Kruse E Jülicher and R M Friedrich

¹⁴R. Ma, G. S. Klindt, I. H. Riedel-Kruse, F. Jülicher, and B. M. Friedrich, Phys. Rev. Lett. **113**, 048101 (2014).

¹⁵K. Leptos, K. Wan, M. Polin, I. Tuval, A. Pesci, and R. Goldstein, Phys. Rev. Lett. 111, 158101 (2013).

¹⁶R. Kapral, J. Chem. Phys. **138**, 020901 (2013).

¹⁷H.-R. Jiang, N. Yoshinaga, and M. Sano, Phys. Rev. Lett. **105**, 268302 (2010).

- ¹⁸I. Buttinoni, G. Volpe, F. Kümmel, G. Volpe, and C. Bechinger, J. Phys.: Condens. Matter 24, 284129 (2012).
- ¹⁹J. R. Howse, R. A. L. Jones, A. J. Ryan, T. Gough, R. Vafabakhsh, and R. Golestanian, Phys. Rev. Lett. **99**, 048102 (2007).
- ²⁰B. ten Hagen, S. van Teeffelen, and H. Löwen, J. Phys.: Condens. Matter 23, 194119 (2011).
- ²¹I. Buttinoni, J. Bialké, F. Kümmel, H. Löwen, C. Bechinger, and T. Speck, Phys. Rev. Lett. 110, 238301 (2013).
- ²²M. B. Wan, C. J. Olson Reichhardt, Z. Nussinov, and C. Reichhardt, Phys. Rev. Lett. **101**, 018102 (2008).
- ²³A. Zöttl and H. Stark, Phys. Rev. Lett. **112**, 118101 (2014).
- ²⁴S. Ebbens, M.-H. Tu, J. R. Howse, and R. Golestanian, Phys. Rev. E 85, 020401 (2012).
- ²⁵S. K. Das, S. A. Egorov, B. Trefz, P. Virnau, and K. Binder, Phys. Rev. Lett. 112, 198301 (2014).
- ²⁶S. Xiao, Z. Wang, H.-Y. Chen, Y.-J. Sheng, and H.-K. Tsao, J. Chem. Phys. 141, 184902 (2014).
- ²⁷R. Ni, M. A. Cohen Stuart, and P. G. Bolhuis, Phys. Rev. Lett. **114**, 018302 (2015)
- ²⁸W. F. Paxton, K. C. Kistler, C. C. Olmeda, A. Sen, S. K. St. Angelo, Y. Cao, T. E. Mallouk, P. E. Lammert, and V. H. Crespi, J. Am. Chem. Soc. **126**, 13424 (2004).
- ²⁹F. Peruani, A. Deutsch, and M. Bär, Phys. Rev. E **74**, 030904 (2006).
- ³⁰H. H. Wensink, J. Dunkel, S. Heidenreich, K. Drescher, R. E. Goldstein, H. Löwen, and J. M. Yeomans, Proc. Natl. Acad. Sci. U. S. A. 109, 14308 (2012).
- ³¹A. Kaiser, A. Sokolov, I. Aranson, and H. Löwen, IEEE Trans. NanoBioscience PP, 1 (2014).
- ³²S. Sanchez, A. A. Solovev, S. M. Harazim, and O. G. Schmidt, J. Am. Chem. Soc. **133**, 701 (2011).
- ³³R. Wittkowski and H. Löwen, Phys. Rev. E **85**, 021406 (2012).
- ³⁴F. Kümmel, B. ten Hagen, R. Wittkowski, I. Buttinoni, R. Eichhorn, G. Volpe, H. Löwen, and C. Bechinger, Phys. Rev. Lett. 110, 198302 (2013).
- ³⁵A. M. Menzel and T. Ohta, Europhys. Lett. **99**, 58001 (2012).
- ³⁶H. H. Wensink, H. Löwen, M. Marechal, A. Härtel, R. Wittkowski, U. Zimmermann, A. Kaiser, and A. M. Menzel, Eur. Phys. J.: Spec. Top. 222, 3023 (2013).
- ³⁷B. ten Hagen, F. Kümmel, R. Wittkowski, D. Takagi, H. Löwen, and C. Bechinger, Nat. Commun. 5, 4829 (2014).
- ³⁸H. H. Wensink, V. Kantsler, R. E. Goldstein, and J. Dunkel, Phys. Rev. E 89, 010302 (2014).
- ³⁹H. Wada and R. R. Netz, Europhys. Lett. **82**, 28001 (2008).
- ⁴⁰J. Elgeti, U. B. Kaupp, and G. Gompper, Biophys. J. **99**, 1018 (2010).
- ⁴¹L. Alvarez, B. M. Friedrich, G. Gompper, and U. B. Kaupp, Trends Cell Biol. **24**, 189 (2014).
- ⁴²B. M. Friedrich, I. H. Riedel-Kruse, J. Howard, and F. Jülicher, J. Exp. Biol. 213, 1226 (2010).
- ⁴³P. G. de Gennes, Scaling Concepts in Polymer Physics (Cornell University Press, Ithaca, 1979).
- ⁴⁴M. Doi and S. Edwards, *The Theory of Polymer Dynamics* (Clarendon Press, Oxford, 1986).
- ⁴⁵L. Schäfer, Excluded Volume Effects in Polymer Solutions: As Explained by the Renormalization Group (Springer, 1999).
- ⁴⁶J. C. F. Schulz, L. Schmidt, R. B. Best, J. Dzubiella, and R. R. Netz, J. Am. Chem. Soc. **134**, 6273 (2012).
- ⁴⁷R. G. Winkler, Phys. Rev. Lett. **97**, 128301 (2006).

- ⁴⁸S. Liu, B. Ashok, and M. Muthukumar, Polymer **45**, 1383 (2004).
- ⁴⁹L. Cannavacciuolo, R. G. Winkler, and G. Gompper, Europhys. Lett. 83, 34007 (2008).
- ⁵⁰S. Sacanna, W. T. M. Irvine, P. M. Chaikin, and D. J. Pine, Nature **464**, 575 (2010).
- ⁵¹R. Dreyfus, J. Baudry, M. L. Roper, M. Fermigier, H. A. Stone, and J. Bibette, Nature 437, 862 (2005).
- ⁵²L. M. Ramírez, C. A. Michaelis, J. E. Rosado, E. K. Pabón, R. H. Colby, and D. Velegol, Langmuir 29, 10340 (2013).
- ⁵³Y. Sasaki, Y. Takikawa, V. S. R. Jampani, H. Hoshikawa, T. Seto, C. Bahr, S. Herminghaus, Y. Hidaka, and H. Orihara, Soft Matter 10, 8813 (2014).
- ⁵⁴K. Safford, Y. Kantor, M. Kardar, and A. Kudrolli, Phys. Rev. E **79**, 061304 (2009).
- ⁵⁵P.-R. Jeng, K. H. Chen, G.-j. Hwang, C. Lien, K. To, and Y. C. Chou, J. Chem. Phys. **135**, 244903 (2011).
- ⁵⁶D. Loi, S. Mossa, and L. F. Cugliandolo, Soft Matter **7**, 3726 (2011).
- ⁵⁷D. Loi, S. Mossa, and L. F. Cugliandolo, Soft Matter 7, 10193 (2011).
- ⁵⁸G. Jayaraman, S. Ramachandran, S. Ghose, A. Laskar, M. S. Bhamla, P. B. S. Kumar, and R. Adhikari, Phys. Rev. Lett. **109**, 158302 (2012).
- ⁵⁹R. Chelakkot, A. Gopinath, L. Mahadevan, and M. F. Hagan, J. R. Soc., Interface 11, 0884 (2013).
- ⁶⁰A. Ghosh and N. S. Gov, Biophys. J. **107**, 1065 (2014).
- ⁶¹Q. Chen, J.-c. Wu, C.-t. Hu, Y.-l. Ou, and B.-q. Ai, Eur. Phys. J. B 88, 22 (2015).
- ⁶²P. E. Rouse, J. Chem. Phys. **21**, 1272 (1953).
- ⁶³A. Kaiser and H. Löwen, J. Chem. Phys. **141**, 044903 (2014).
- ⁶⁴J. Harder, C. Valeriani, and A. Cacciuto, Phys. Rev. E **90**, 062312 (2014).
- ⁶⁵J. J. Prentis and D. R. Sisan, *Phys. Rev. E* **65**, 031306 (2002).
- ⁶⁶Similar bead-spring models with a two-dimensional connectivity were studied in the context of active crystals by Huepe and coworkers.⁸¹
- ⁶⁷B. ten Hagen, R. Wittkowski, D. Takagi, F. Kümmel, C. Bechinger, and H. Löwen, "Can the self-propulsion of anisotropic microswimmers be described by using forces and torques?," preprint arXiv:1410.6707.
- ⁶⁸M.-B. Wan and Y. Jho, Soft Matter 9, 3255 (2013).
- ⁶⁹S.-N. Lin, W.-C. Lo, and C.-J. Lo, Soft Matter 10, 760 (2014).
- ⁷⁰K. Kremer and G. S. Grest, J. Chem. Phys. **92**, 5057 (1990).
- ⁷¹J.-L. Barrat and F. Joanny, *Advances in Chemical Physics* (John Wiley & Sons, Inc., 2007), pp. 1–66.
- ⁷²B. ten Hagen, S. van Teeffelen, and H. Löwen, Condens. Matter Phys. 12, 725 (2009).
- ⁷³P. J. Flory, *Principles of Polymer Chemistry* (Cornell University Press, Ithaca, 1978).
- ⁷⁴The statistical error of the simulation data for an ideal chain is very small such that the theoretical prediction and simulation are indistinguishable on the scale of the plots.
- ⁷⁵J. James, G. C. Barker, and M. Silbert, Macromolecules **24**, 3584 (1991).
- ⁷⁶P. Pincus, Macromolecules **10**, 210 (1977).
- ⁷⁷T. Sakaue, T. Saito, and H. Wada, Phys. Rev. E **86**, 011804 (2012).
- ⁷⁸G. K. Kaufman, S. W. Thomas, M. Reches, B. F. Shaw, J. Feng, and G. M. Whitesides, Soft Matter 5, 1188 (2009).
- ⁷⁹R. Ledesma-Aguilar and J. M. Yeomans, Phys. Rev. Lett. **111**, 138101 (2013).
- ⁸⁰T. Qiu, T.-C. Lee, A. G. Mark, K. I. Morozov, R. Münster, O. Mierka, S. Turek, A. M. Lenshansky, and P. Fischer, Nat. Commun. 5, 5119 (2014).
- ⁸¹E. Ferrante, A. E. Turgut, M. Dorigo, and C. Huepe, Phys. Rev. Lett. 111, 268302 (2013).